

# Your Project Title Goes Here

Your name and mentor name Name of your Department




#### **Research Question**

Insert your text here. Remember, you can change your font size to fit your data but try to keep the font size at 18 points or larger?

# **Background or Introduction**

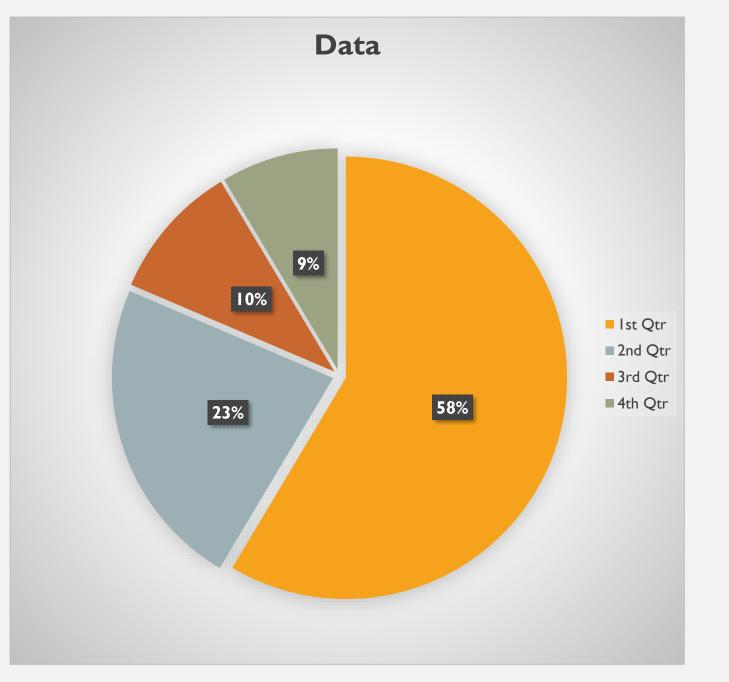
Insert your text here.
Remember, you can change
your font size to fit your data
but try to keep the font size at
18 points or larger. Insert your
text here.

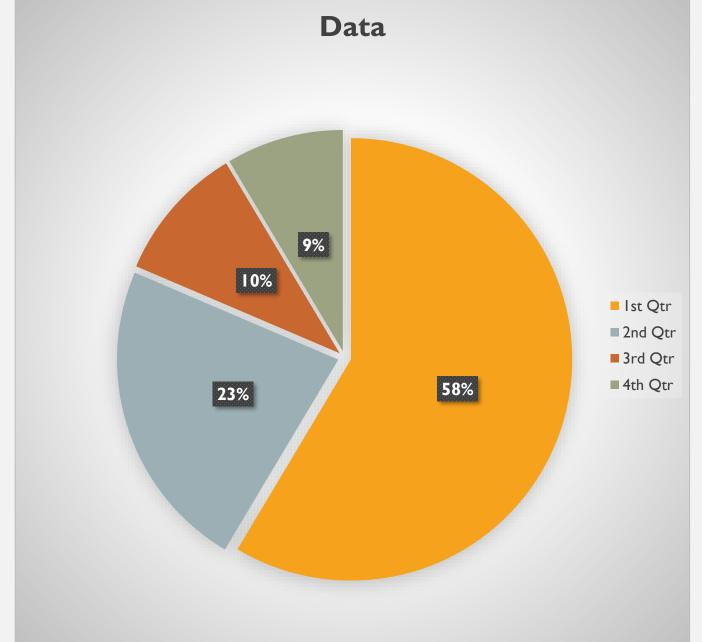
Remember, you can change your font size to fit your data but try to keep the font size at 18 points or larger. Insert your text here. Remember, you can change your font size to fit your data but try to keep the font size at 18 points or larger.



Caption: your images here

#### Results





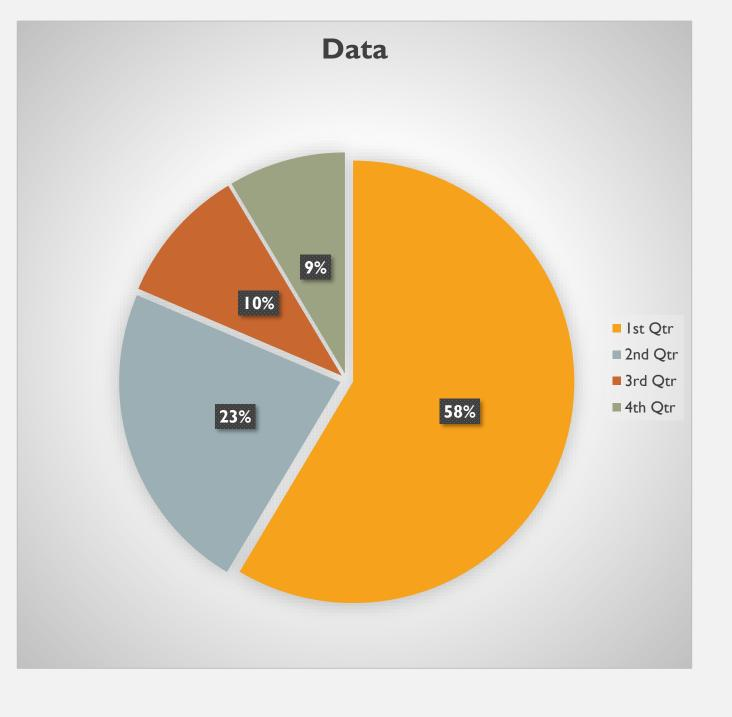


Chart legends other information here

Insert your text here. Remember, you can change your font size to fit your data but try to keep the font size at 18 points or larger. The above is just a place holder. Use the Insert > Charts and select type to suit your research. Try to choose a color palate that will match the rest of your poster.

# Methods

Insert your text here.
Remember, you can change your font size to fit your data but try to keep the font size at 18 points or larger. Insert your text here. Remember, you can change your font size to fit your data but try to keep the font size at 18 points or larger. Insert your text here.





Caption: your images here

Caption: your images here

#### Conclusions

At the Right is is table. You may add rows or columns by selecting the table and using the Table Design and Layout options above. Insert the appropriate text. Remember, you can change your font size to fit your data but try to keep the font size at 18 points or larger. Insert your text here. Remember, you can change your font size to fit your data but try to keep the font size at 18 points or larger. Insert your text here. Insert your text here. Remember, you can change your font size to fit your data but try to keep the font size at 18 points or larger. Insert your text here.

#### References

- 1. Insert your text here. Remember, you can change your font size to fit your data but try to keep the font size at 18 points or larger.
- 2. Insert your text here. Remember, you can change your font size to fit your data but try to keep the font size at 18 points or larger.
- 3. Insert your text here. Remember, you can change your font size to fit your data but try to keep the font size at 18 points or larger.

# Acknowledgements

Insert your text here. Remember, you can change your font size to fit your data but try to keep the font size at 18 points or larger. Insert your text here. Remember, you can change your font size to fit your data but try to keep the font size at 18 points or larger. Insert your text here. Remember, you can change your font size to fit your data but try to keep the font size at 18 points or larger.



# Your Project Title Goes Here

Your name and mentor name Name of your Department



## Summary

Insert your text here. Remember, you can change your font size to fit your data but try to keep the font size at 18 points or larger. In general, the larger your font, the easier it is for others to read.

# **Project Description**

## Results

#### Discussion

Insert your text here. Remember, you can change your font size to fit your data but try to keep the font size at 18 points or larger. In general, the larger your font, the easier it is for others to read.

#### Motivation

Insert your text here. Remember, you can change your font size to fit your data but try to keep the font size at 18 points or larger. In general, the larger your font, the easier it is for others to read.

#### Questions

Insert your text here. Remember, you can change your font size to fit your data but try to keep the font size at 18 points or larger. In general, the larger your font, the easier it is for others to read

# Hypothesis

Insert your text here. Remember, you can change your font size to fit your data but try to keep the font size at 18 points or larger. In general, the larger your font, the easier it is for others to read

# Methods & Materials

Insert your text here. Remember, you can change your font size to fit your data but try to keep the font size at 18 points or larger. In general, the larger your font, the easier it is for others to read. Text or a picture can span 2 or more columns if needed.

# Required Sections for Research Dialogues:

- Summary
- Motivation
- Project Description
- Results

# Optional Sections:

- Acknowledgements
- References

The other categories above are just a guide for your use. You may combine columns to make pictures larger.

(Please delete this box before printing your Poster)

## Conclusion

Insert your text here. Remember, you can change your font size to fit your data but try to keep the font size at 18 points or larger. In general, the larger your font, the easier it is for others to read.

## References

- 1. Insert your text here. Remember, you can change your font size to fit your data but try to keep the font size at 18 points or larger.
- 2. Insert your text here. Remember, you can change your font size to fit your data but try to keep the font size at 18 points or larger.
- 3. Insert your text here. Remember, you can change your font size to fit your data but try to keep the font size at 18 points or larger.

# Acknowledgements

Insert your text here. Remember, you can change your font size to fit your data but try to keep the font size at 18 points or larger. In general, the larger your font, the easier it is for others to read.