ROLAND W. HAYES CONCERT HALL TECHNICAL SPECIFICATIONS



MAILING ADDRESS

SHIPPING ADDRESS

UT Chattanooga Fine Arts Center #1351 615 McCallie Avenue Chattanooga, Tennessee 37403-2598 UT-Chattanooga Fine Arts Center 752 Vine Street Room 324 Chattanooga, Tennessee 37403-2598

TELEPHONE INFORMATION

General Information & Ticketing	(423) 425-4269
Technical	(423) 425-5325
Bookings & Administration	(423) 425-4371
Fax	(423) 425-5249

TABLE OF CONTENTS

<u>ABOUT</u>	2
LABOR	
<u>LIGHTING INFORMATION</u>	
SOUND INFORMATION	5-6
FLY RAIL INFORMATION & MEASUREMENTS	7-8
INFORMATION OF LOCAL AMENITIES	S
DIRECTIONS TO FAC	10
APPENDIX	11

ABOUT THIS TECH PACKET

The purpose of this material is to orient the user to the specifics of the Roland W. Hayes concert hall & its equipment. This packet is by no means exhaustive in its resources. However, it should provide the reader with enough reference material to accurately plan his or her event.

In this document you will find tables and diagrams describing the space & its equipment which should also include a scale drawing of the concert hall and its associated facilities (dressing rooms, storage areas etc.). If your event requires more information than is included here, please contact the Technical Director of the Roland W. Hayes Concert Hall with your request.

CONTACT INFORMATION

Box Office Manager <u>sue-carroll@utc.edu</u> (423) 425-

Sue Carroll 4371

F.A.C. Manager/Technical Director sean-stewart@utc.edu (423) 425-

Sean Stewart 5325

Patten Performance Manager <u>bob-boyer@utc.edu</u> (423) 425-

Bob Boyer 4379

LABOR

Box office, Ushers, House Technicians Are Students and Part Time Workers.

Outside Labor Sources:

I.A.T.S.E. Local 140 (Local Stage Hands Union)

P.O. Box 132

Chattanooga, Tennessee 37405

Contact: Bob Hassel @ (423) 933-4658

Tennessee is a right to work state and we are a non-union house, dedicated to the instruction of students in the Arts

LIGHTING INFORMATION

Instruments - Berkey Colortran / ETC

36	6" Fresnels: 750 Watts
50	Source four 575watts 19°, 26°, 36°, 50°
50	20°, 30°, 40° Ellipsoidal; 1000 Watts (changeable)
4	12° Ellipsoidal; 1000 Watts
18	Par 64; WFL, MFL, NFL; 1000 Watts
10	6" Berkey Colortran Cyc Strips 108's; 2 X 3 Circuits; 1000 Watts each.
9	2 Cell Altman Far Cycs 1000 Watts each. 2 spare
6	7" R40 Strips; 4 X 4 Circuits; 150 Watts each.
1	Colorspot (Follow Spots); 1000 Watts (FEL).

DIMMERS - ETC Sensor and Unison House System

Dimmers (By Numbers)		<u>Capacity</u>
1 - 330	Stage Circuits	2.4 KW
374 - 392	House light Circuits	2.4 KW

Control Console - ETC Emphasis Insight Faceplate

512	Control Channels (DMX) Using ETCLink
600.0	Cues
108	Sub-masters
2000	Macros
1080	Effects
500	Groups
3	Monitors
1	Wireless Remote Focus Unit

Lighting Accessories

<u>QTY</u>	<u>Description</u>
8	16' Light Trees / "Booms"
50	Pattern Holders
25	Y's or "Twofers" & Assorted Lengths of cable
16	6" 4-way Barn Doors

Circuit Locations (3 Pin/Stage Plugs X 257 Circuits: 20 AMP)

001 - 009	4th Catwalk 60" Throw	113 - 116	Rear Wall
010 - 019	3rd Catwalk 50' Throw	117 - 156	1st Electric
020 - 041	2 nd Catwalk 40' Throw	157 - 176	2 nd Electric
042 - 056	1st Catwalk 30' Throw	185 - 211	3 rd Electric
057 - 062	2 nd Box Boom (SR)	177 - 184	(2) 4-Circuit Drop Boxes
063 - 068	2 nd Box Boom (SL)	212 - 219	(2) 4-Circuit Drop Boxes
069 - 076	1st Box Boom (SR)	220 - 237	(6) 3-Circuit Drop Boxes
077 - 084	1st Box Boom (SL)	242 - 257	(5) Floor Pockets
085 - 108	Curtain Line	258 - 270	Misc. 50 AMP Circuits
109 - 112	Proscenium Wall	271-330	(10) 6 -circuit Drop Boxes

Company Switch

400 AMP / 3 Phase; Located SL at proscenium (Bare Wire Lugs)

SOUND INFORMATION

Mixing Console - Behringer X32

	40 32	Input Channels Programmable MIDAS	S Preamps				
48 Vo	Fones of 100H olt Phantom Po up Intercom Sy iPhone Remot	wer built In.					
Speakers	– JBL						
	2 4 2	AC2215/95 House 3-Way Stage Monit 3-Way Stacks; Sen	ors; S315B				
Amplifier	s – Crown						
,	5 1	Crown K1; 400 Wa 75A; Booth Monito	,	Channel			
Communi	ication Systen	ı – Clear-Com					
Clear-Cor	m Stations		System C	onfiguratio	ons / Notes		
Sound Fly Ra Patch Box B	Вау	 USR USL DSR DSL Orchestra Pit Follow Spot Lighting Position (Booth & Landings) 	line capab owns 6 se sets are a advance.	oilities. The ts (includir	as two exclusive Roland W. Ha ng headset & b demand - plea	yes Concer elt pack). E	t Hall Extra
Micropho	nes						
<u>QTY</u> 1 6	Model RE20 SM58	QTY 4 2	Model SM57 Bata 57	<u>QTY</u> 1 2	Model BG4.0 SM81	<u>QTY</u> 3 2	Model PCC160 Shure 58/la
Sound Ac	cessories						
	2 3 4 2	Table Stands Low tripod Stands Regular Tripod Sta Large Tripod Stand	nds With Boom	S			
Sound Me	edia Equipme	nt					
	, .	– Denon DN-C615, am SSCDR-1		Pitch Co 3" & 6" 3" & 6"	Disc		

FLY RAIL INFORMATION

PIPE	DISTANCE	HOUSE HANG	SHOW HANG	TRIM	NOTES	WIDTH	
0	-3'9"	Main Drape	Main Drape			66'	
PORT	-1'6"	Portal				45'	
PL	0'0"				Plaster Line		
1	1'3"	1st Electric				50'	
2	1'9"	1st Electric					
3	2'3"	12 x 39 Cloud				40'	
4	2'9"	12 x 39 Cloud					
5	3'3"	Martin				40'	
6	3'9"	Video Screen				40'	
7	4'3"	DOES	NOT		EXISTYET		
8	4'9"	Spare				40'	
9	5'3"						
10	5'9"						
11	6'3"	Black Border				50'	
12	6'9"						
13	7'3"	Legs				60'	
14	7'9"	Spare				50'	
15	8'3"						
16	8'9"						
17	9'3"	2nd Electric				50'	
18	9'9"	Spare				40'	
19	10'3"	Full Stage Black				40'	
20	10'9"	Spare				40'	
21	11'3"						
22	11'9"						
23	12'3"						
24	12'9"	8 x 40 Cloud				40'	
25	13'3"						
26	13'9"	Spare				40'	
27	14'3"	Legs				60'	
28	14'9"						
29	15'3"	Spare				40'	
30	15'9"	Black Border				50'	
31	16'3"						
32	16'9"	3rd Electric				40'	
33	17'3"						
34	17'9"						
35	18'3"	Spare				40'	
36	18'9"	Spare				40'	
37	19'3"	Spare				40'	
38	19'9"	Spare				40'	
39	20'3"	8 x 40 Cloud				40'	
40	25'	Cyclorama				45'	
D	21'	Black Border				45'	
D	22'6"	Cyc Lights				45'	
D	24'	Black Traveler				45'	
BackWall	27'6"	Finished Concrete					

STAGE MEASUREMENTS

DSC-USC=50' 11"

SL-SR =86'

Plaster Line-US = 28' 11"

Plaster Line- US edge of Pit = 22'

Crossover is located in rear hallway (see diagram)

Grid Height 64'4"

Loading Bridge 55'

Pin Rail Height 28'

Batten Work Height 4'

Legs/Masking 30'

Borders 16'

Motorized Austrian Grand Drape is Curved w/ Apron (see diagram)

trim time is 14 sec

Cyc is not curved

LOCAL AMENITIES & SERVICES

Hospital Information

Erlanger Medical Center is a full service regional facility. Doctors and specialists are scheduled by the facility. It is located next to the University and is part of the UT Medical System. For further information contact hospital.

Erlanger Medical Center

975 East 3rd Street Chattanooga, Tennessee 37402 (**423**) **778-7000**

Note: Hospital is 2 blocks from Fine Arts Center

Airport

Located 15 minutes away from the University, Lovell Field serves as home to ASA, American Eagle, US-Air, United, and Northwest Airlines.

- Dry Cleaning
 - Carriage Cleaners3415 Broad StreetChattanooga, TN, 37405(423)267-5856
- Hardware
 - Ace Hardware
 1870 Dayton Blvd
 Red Bank, TN, 37405
 (423)877-9006
- General Shopping
 - Hamilton Place Mall (423)894-7177
 - Eastgate Mall(423)894-9199
 - Warehouse Row(423)267-1111
- Local Bars
 - World of Beer(423)933-3293
 - The Honest Pint (423)468-4192
 - Hair of the Dog Pub(423)265-4165
 - Flying Squirrel (423)602-5980
 - The Bitter Alibi(423)362-5070
 - Southside Social (423)708-3280

- Laundry/Dry Cleaning
 - Carriage Cleaners
 715 Signal Mountain Road
 Chattanooga, TN, 37405
 (423)267-2532
- Site Seeing
 - Tennessee Aquarium(423)265-0695
 - Hunter Art Museum (423)267-0968
 - Chattanooga Regional History Museum (423)265-3247
 - Carmike Cinemas (423)826-2375
 - Rock City(423)820-2531
 - Ruby Falls(423)821-2544
 - Incline Railway(423)821-4224
- Local Restaurants
 - Champy's (423)752-9198
 - Boathouse(423)622-0122
 - Farmers Daughter (423)355-5372
 - Maple Street Biscuit (423)362-5380 (Closed Sundays)

DIRECTIONS TO FAC

From I-75 (KNOXVILLE) I-75 south to I-24 west (Nashville/Birmingham & downtown Chattanooga) stay in right 2 lanes for split after about 2 miles - take 27 North split into the downtown Chattanooga area and exit onto 4th street. Follow 4th street about 8-9 blocks - then turn right onto Mabel (next to the UTC Arena). Mabel will split - stay left - this is now 5th Street. Follow 5th to the stop sign (Palmetto). Turn right onto Palmetto Street. Go 2 blocks - straight through the stop sign at Vine St. and the Fine Arts Center is on the right. Turn right into the parking lot in the back of the building and follow the drive around to a bricked-in courtyard. The loading door is straight ahead

From I-75 (Atlanta) I-75 north to I-24 west (Nashville/Birmingham & downtown Chattanooga) stay in right 2 lanes for split after about 2 miles - take 27 North into the downtown area and exit onto 4th street. Follow 4th street about 8-9 blocks - then turn right onto Mabel (next to the UTC Arena). Mabel will split - stay left - this is now 5th Street. Follow 5th to the stop sign (Palmetto). Turn right onto Palmetto Street. Go 2 blocks - straight through the stop sign at Vine, and then the Fine Arts Center is on the right. Turn right into the parking lot in the back of the building and follow the drive around to a bricked-in courtyard. The loading door is straight ahead.

From I-59 (Birmingham): I-59 east to I-24 east (downtown Chattanooga) - take 27 North split/exit after going around Lookout Mountain into the downtown area and exit onto 4th Street. Follow 4th Street about 8-9 blocks - then turn right onto Mabel (next to the UTC Arena). Mabel will split - stay left - this is now 5th Street. Follow 5th to the stop sign (Palmetto). Turn right onto Palmetto Street. Go 2 blocks - straight through the stop sign at Vine, and then the Fine Arts Center is on the right. Turn right into the parking lot in the back of the building and follow the drive around to a bricked-in courtyard. The loading door is straight ahead.

From I-24 (Nashville): I-24 east (downtown Chattanooga) - take 27 North split/exit after going around Lookout Mountain into the downtown area and exit onto 4th Street. Follow 4th Street about 8-9 blocks - then turn right onto Mabel (next to the UTC Arena). Mabel will split - stay left - this is now 5th Street. Follow 5th to the stop sign (Palmetto). Turn right onto Palmetto Street. Go 2 blocks - straight through the stop sign at Vine, and then the Fine Arts Center is on the right. Turn right into the parking lot in the back of the building and follow the drive around to a bricked-in courtyard. The loading door is straight ahead.

APPENDIX

Below you will find reference material and maps to the fine arts center. Please review them carefully, as it is not possible to foresee every need a technical director might need. For the most part, the technical coordinator of the Roland W. Hayes Concert Hall can provide additional information, or supplementary materials to aid you in your work. Please notify the technical coordinator with due advance notice with your materials request, and whatever time restrictions are present.

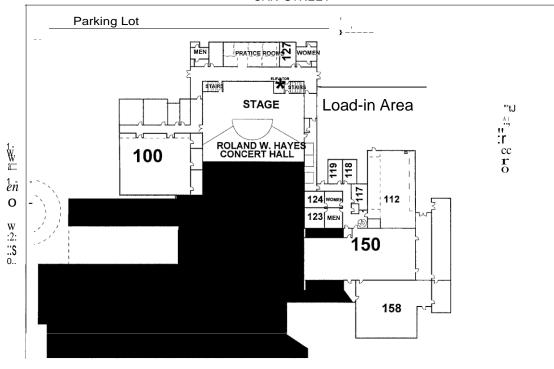
FINE ARTS CENTER DRAWINGS & ILLUSTRATIONS

FINE ARTS CENTER: GROUND FLOOR	12
FINE ARTS CENTER: 3RD FLOOR	13
FINE ARTS CENTER: BUILDING LAYOUT	14
ROLAND HAYES CONCERT HALL GENERAL LAYOUT	15
ROLAND HAYES CONCERT HALL: PLAN VIEW	16
ROLAND HAYES CONCERT HALL: DANCE FLOOR LAYOUT	17
ROLAND HAYES CONCERT HALL: STAGE PIN CIRCUIT LAYOUT	18
ROLAND HAYES CONCERT HALL: XLR/SPEKON INPUTS/OUTPUTS	19
ROLAND HAYES CONCERT HALL: CLEAR-COM OUTPUTS	20

On demand, a higher quality drawing of the above-enumerated illustrations will be provided.

UT/Chattanooga Fine Arts Center Ground Level

OAK STREET



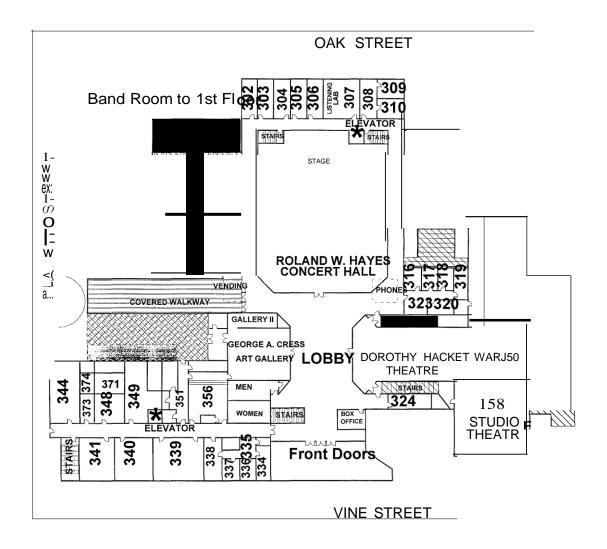
Front Entrance

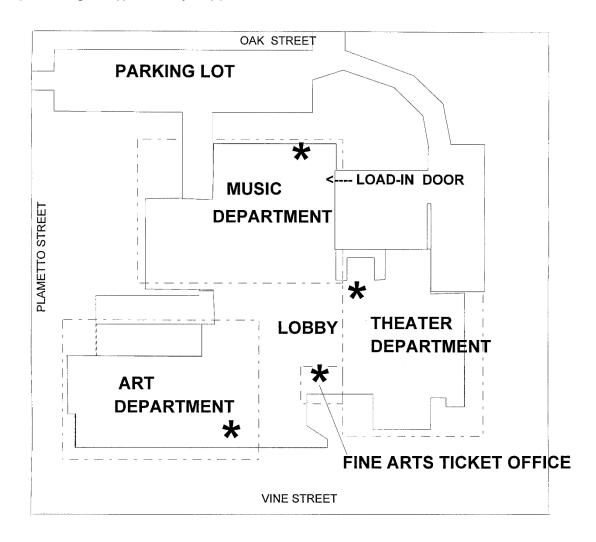
VINE STREET

100 - Band Room
112 - Theatre Scene Shop
117 - Theatre Green Room
118 & 119 - Private Dressing Rooms (9' x 12')
123 - Men's Dressing Room w/ Bath Room (17' x 14')
124 - Women's Dressing Room w/ Bath Room (17' x 14')
127 - Hayes Dressing Room - unisex - (20' 3" x 21' 6") Can be made into two rooms.
150 - Ward Theatre

158 - Studio Theatre

3rd FLOOR





* = Department offices on the 3rd floor.

